Legislative Appropriations Request For Fiscal Years 2024 and 2025

Submitted to the

Governor's Office of Budget, Planning and Policy

and the Legislative Budget Board

By

Victoria College

August 05, 2022

Table of Contents

	<u>Page</u>
Administrator's Statement	1-2
Organizational Chart	3-24
Certificate of Dual Submission	25
Summaries of Request	
2.A. Summary of Base Request by Strategy	26-27
2.B Summary of Base Request by Method of Finance	28-29
2.C. Summary of Base Request by Object of Expense	30
2.F. Summary of Total request by Strategy	31-32
3.A. Strategy Request	33-39
Supporting Schedules	
Schedule 3C: Group Insurance Data Elements (Community Colleges)	40-42

Administrator's Statement

88th Regular Session, Agency Submission, Version 1 Automated Budget and Evaluation System of Texas (ABEST)

986 Victoria College

2022-2023 Legislative Appropriation Request

Victoria College Board of Trustees

Position - Length of Membership, District, Term, Hometown

Mr. V. Bland Proctor, Chair - Member since 2011, District 3, term expires 2026, Victoria

Mr. Luis Guerra, Vice Chair – Member since 2008, District 2, term expires 2024, Victoria

Mr. John E. Zacek, Secretary – Member since 2016, District 4, term expires 2028, Inez

Mrs. Catherine R. McHaney – Member since 1985, District 6, term expires 2028, Victoria

Dr. Josie Rivera – Member since 2018, District 1, term expires 2024, Victoria

Mr. Ronald B. Walker - Member since 1985, District 5, term expires 2026, Victoria

Mr. Daniel Cano - Member since 2016, District 7, term expires 2026, Victoria

Victoria College Environment

Vision – Our Community, Our College: Improving Lives, Strengthening Communities.

- · Empowering each student to achieve excellence in an environment that cultivates personal relationships among students, faculty, and staff.
- Being the catalyst for educational attainment, economic growth, and cultural enrichment in partnership with business, industry, community groups, and all levels of education.

Since 1925, Victoria College, a public, comprehensive community college located in Victoria, Texas, has provided high-quality, affordable education and training opportunities to citizens in this South Texas region. VC's mission is to provide educational opportunities and services for its students and the communities it serves. The college's commitment to its mission is guided by core values of integrity, respect for the unique characteristics and abilities of individuals, student achievement and success, and excellence.

Victoria College enrolls approximately 3,200 credit students each fall semester, including many students who are first-generation and low-income. More than 31% of the student body receives Pell Grants. In addition, approximately 3,000 non-credit students take advantage of workforce training and personal enrichment courses each year. Finally, the college serves approximately 1,000 adult basic education students through grant funding. The service area includes 23 public and private school districts, with dual credit provided to 20 schools within our service area. The college utilizes traditional classroom delivery and distance education technologies, including on-line and interactive television, to provide instruction in both associate degree and certificate programs through credit and non-credit educational offerings.

Victoria is located 30 miles inland from the Gulf of Mexico on the mid-Texas Gulf Coast and serves as a regional hub for over 250,000 people. Victoria College's seven-county, 7,000 square-mile service area is mostly rural and is characterized by low educational attainment levels when compared to the State. The College's service area includes Victoria, Calhoun, DeWitt, Gonzales, Jackson, Lavaca and Refugio counties where it operates one main campus, one center, two vocational nursing sites, industrial training sites, provides customized non-credit training and adult basic education courses in numerous locations, and offers cultural enrichment opportunities.

Significant Changes in Policy or Governance

There have been no significant changes in operating policies or governance at Victoria College that impact this budget request.

Significant Changes in Provision of Service

Administrator's Statement

88th Regular Session, Agency Submission, Version 1 Automated Budget and Evaluation System of Texas (ABEST)

986 Victoria College

Victoria College continues to focus its efforts on increasing student success through implementation of the Pathways framework to improve completion rates and streamline student transfer from to four-year institutions.

The VC Board of Trustees Student Success Committee adopted several indicators, which are monitored regularly. These indicators are aligned to the Texas Higher Education Coordinating Board's 60x30TX Strategic Plan as well as Texas Pathways. These indicators include enrollment, learning outcomes (including Texas Core), completion/graduation, licensure, affordability, and employment.

Significant Externalities

Recent demographic data for the service area denotes a population becoming more diverse. The current population of the area is approximately 50% Hispanic (any race). Census data shows 7% Black, 2% Asian, 89% White (includes Hispanic), with the remaining 2% predominately two or more races. Educational attainment levels for the area are low with only 21.8% of the population over the age of 25 having earned a bachelor's degree or higher in comparison to the state's rate of 29%. The average median household income for the service area is \$56,800 compared to \$62,800 for the US, and approximately 18% of the total service area population lives below the established federal poverty line. This diverse population and the increased demand for a trained and educated workforce requires increased student support services. The college is committed to access and success of all students and meeting employer needs. State funding and support is essential to meeting those commitments and ensuring a sustainable workforce.

Much of the population needing the educational opportunities provided by the College are hindered by the costs associated with pursuing higher education. The college strives to ensure the cost to students remains affordable.

Recovery from COVID-19 has presented a variety of challenges for Victoria College and the community as a whole. The college saw a shifting of enrollment as students enrolled in continuing educations classes that would lead to faster employment rather than credit classes. The community experienced high unemployment and a reduction of citizens participating in the local labor force. Additionally, the community saw a historic loss of jobs that was 8% higher than the loss of jobs nationally.

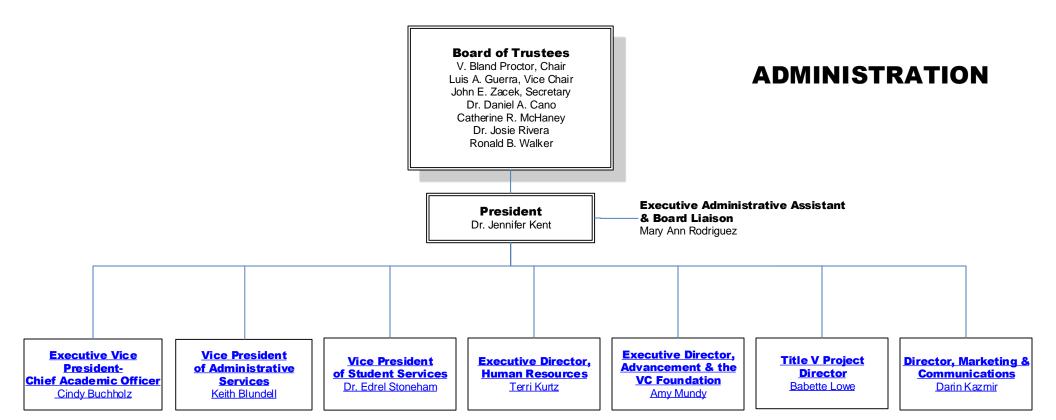
The College utilized CARES funding to disperse to students demonstrating financial need as well as to eliminate barriers to access such as Wi-Fi hotspots, webcams, headsets, and laptops for students to check out, and essential upgrades to core serves, core network gear, and core storage.

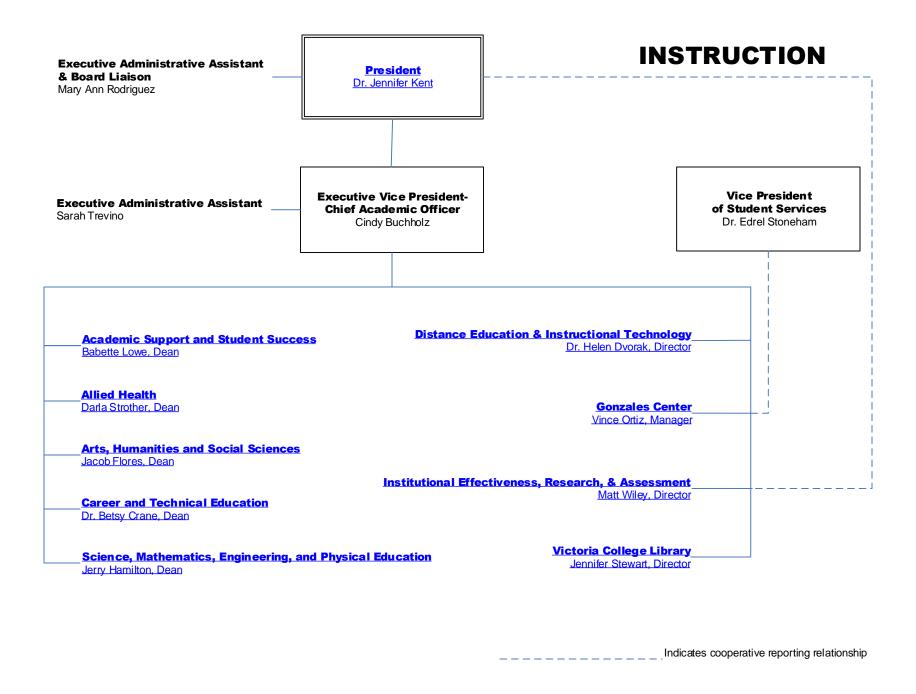
Purpose of any new funding requested

Victoria College respectfully supports the \$2.03 billion formula funding request submitted by the Texas Association of Community Colleges (TACC) in its letter to the Legislative Budget Board and the Governor's Office, Budget Division. State support remains critical to the district as it continues to fulfil its statutory role and mission to offer vocational, technical, and academic courses for certificate, transfer, and degree programs. Together with Texas' other 49 community college districts, we will continue do much of the heavy lifting in the state's efforts to achieve the Building a Talent Strong Texas strategic plan. Expanded state investments in community colleges will support dual credit courses that give high school students an early start in postsecondary education; initiatives to recruit uncredentialed Texans and support them through graduation; and the creation and expansion of programs built on the skills necessary for gainful employment and Texas' continued economic growth.

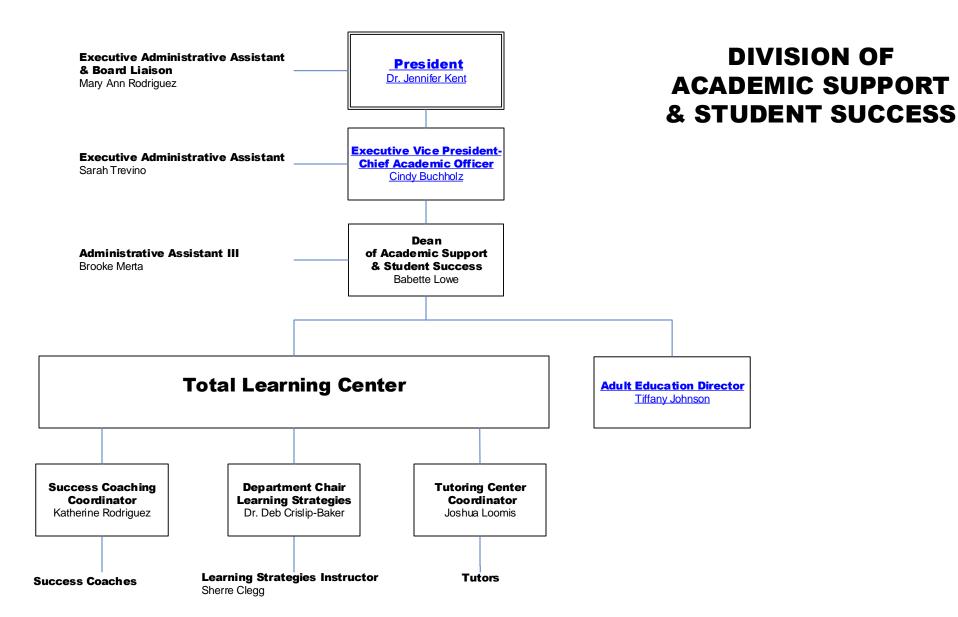
Employment Applicant Background Checks

Background checks are conducted on all security-sensitive positions as permitted by the Texas Government Code, Sec. 411.094 and Texas Education Code, Section 61.003(8), and consistent with the college's Employee Handbook. The Human Resources office conducts the background check prior to making an offer of employment.

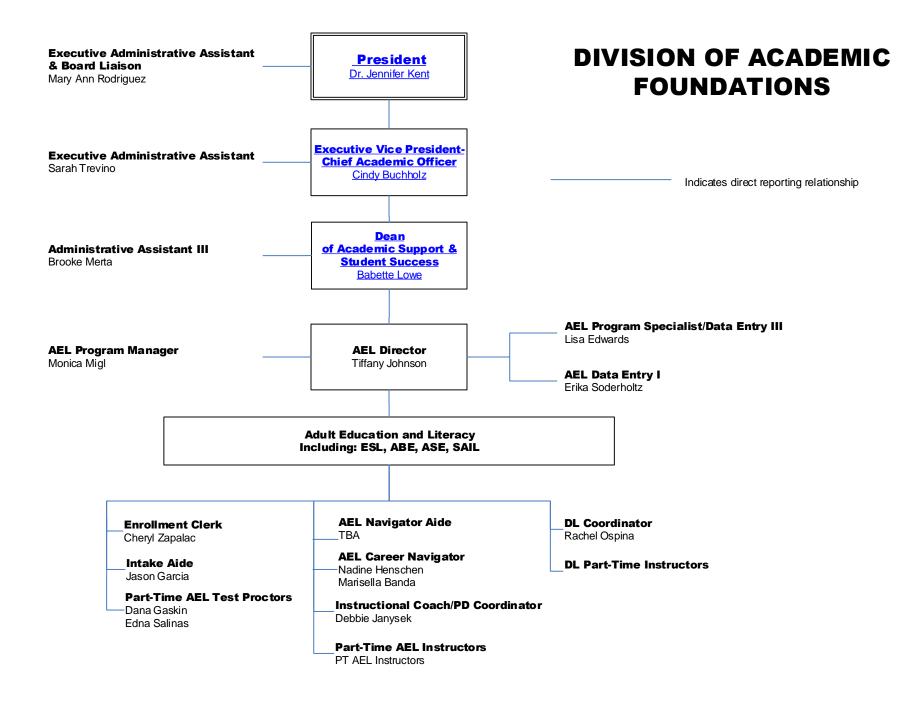




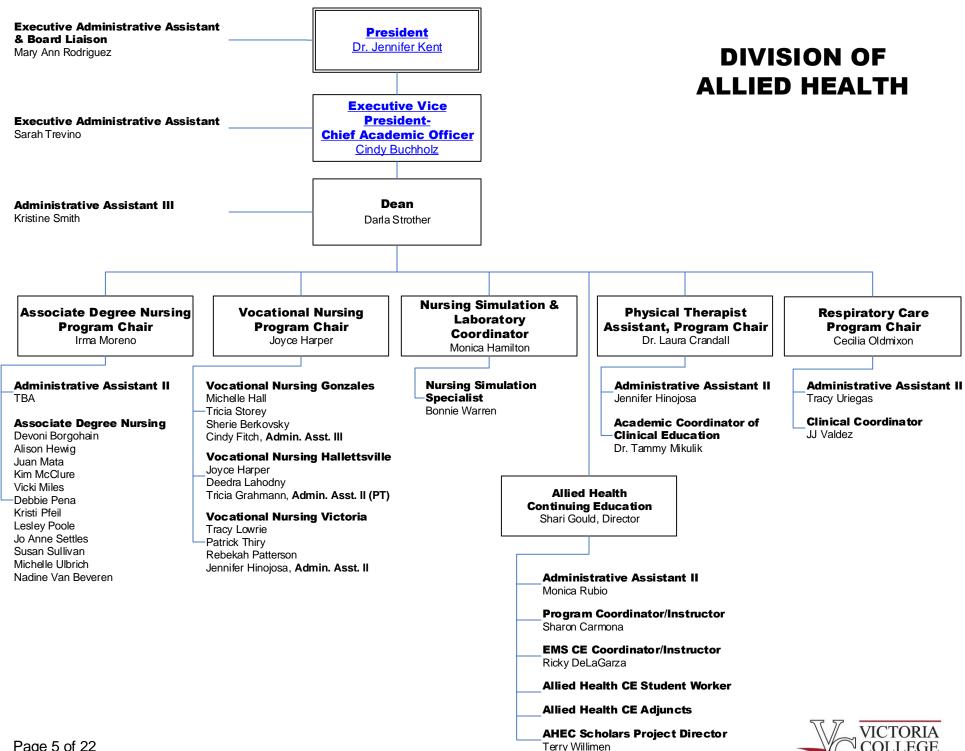




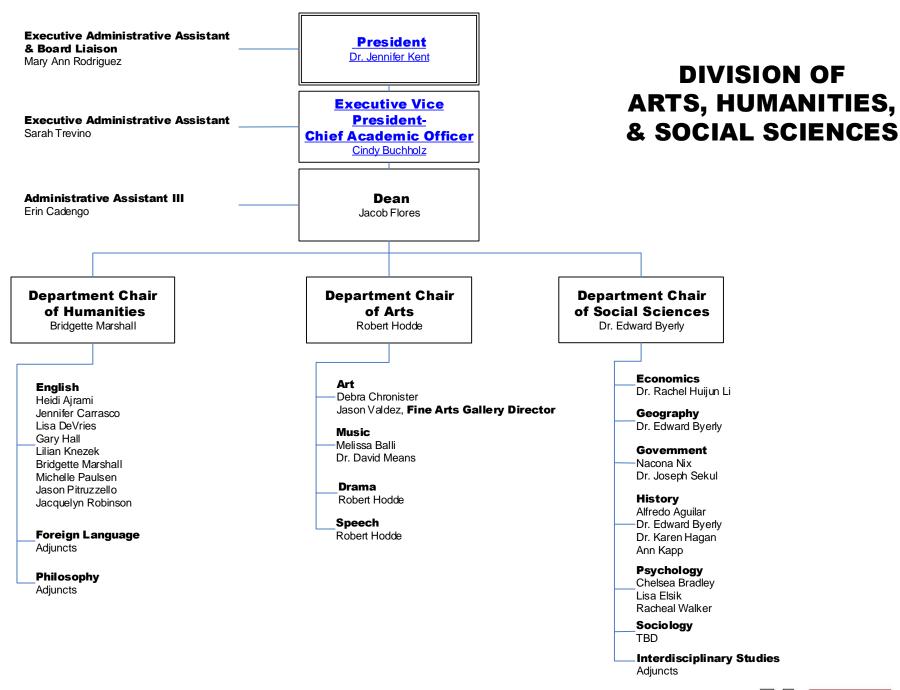


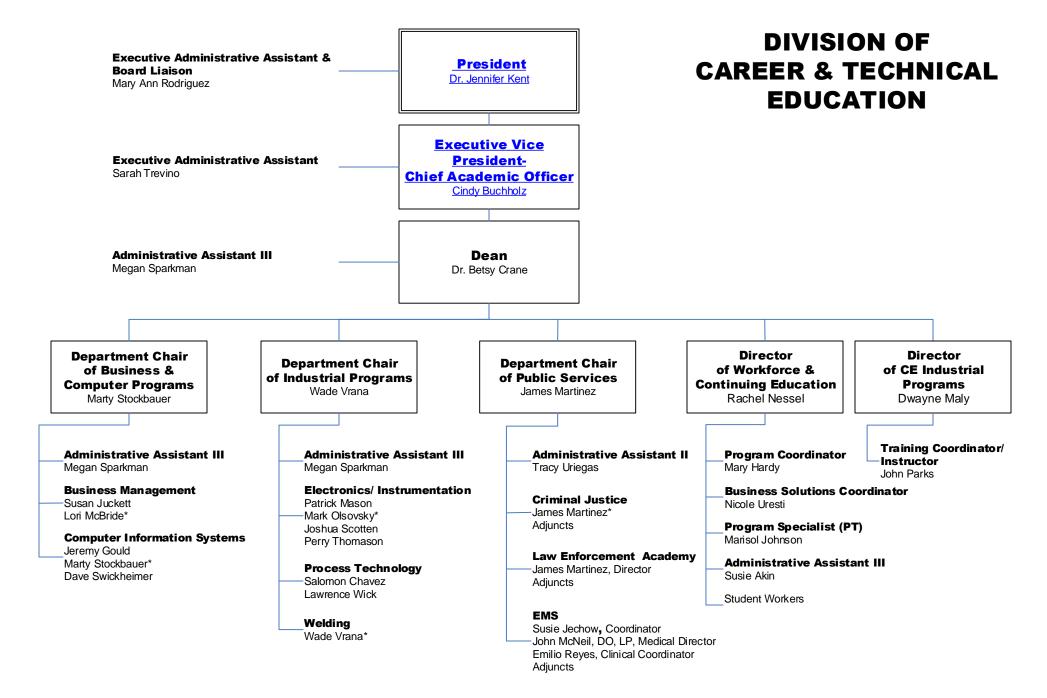






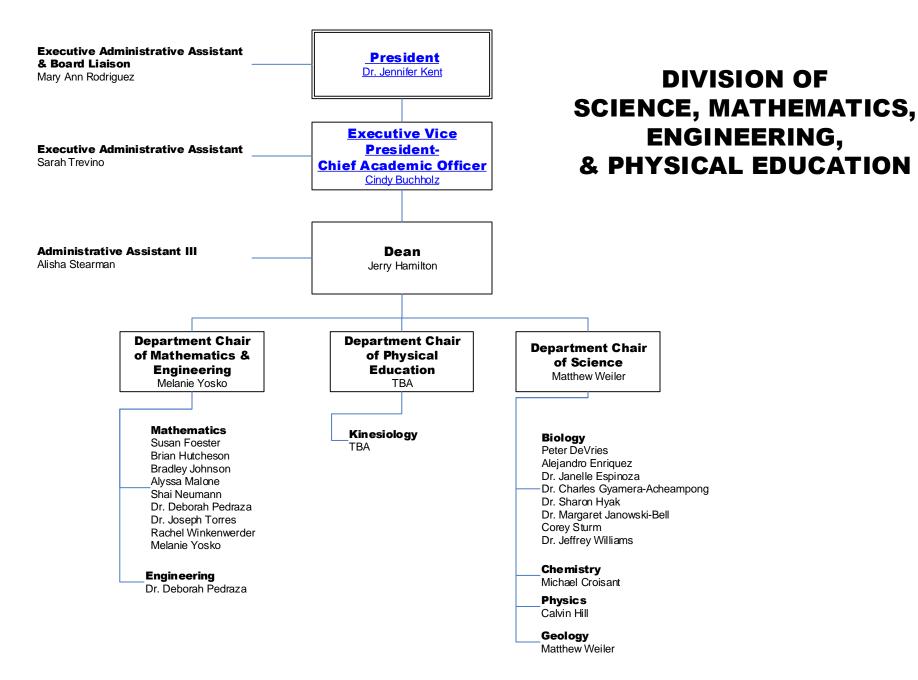
Page 5 of 22 Updated 07/19/2022



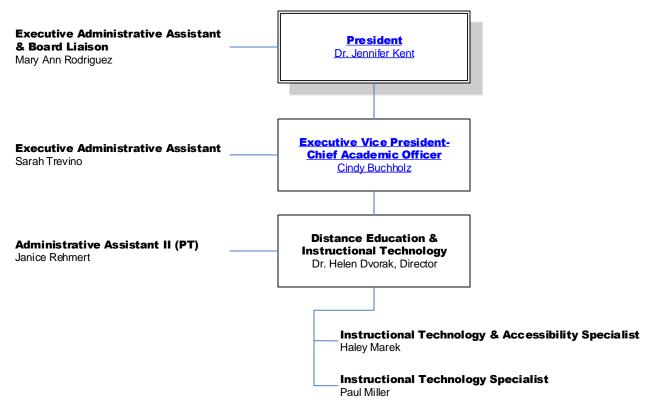


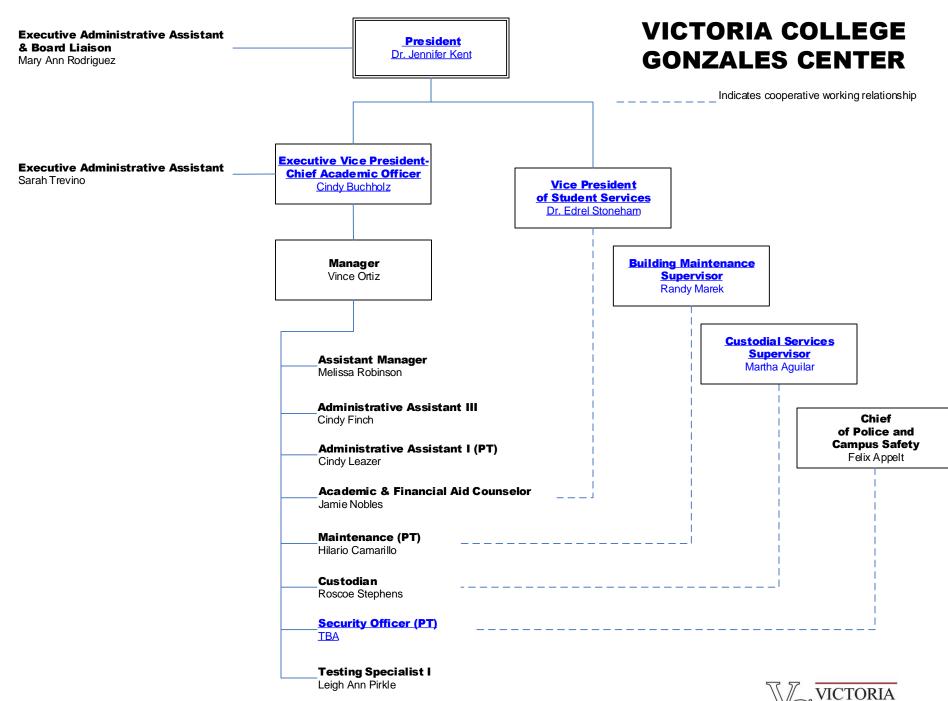
*Curriculum Coordinator



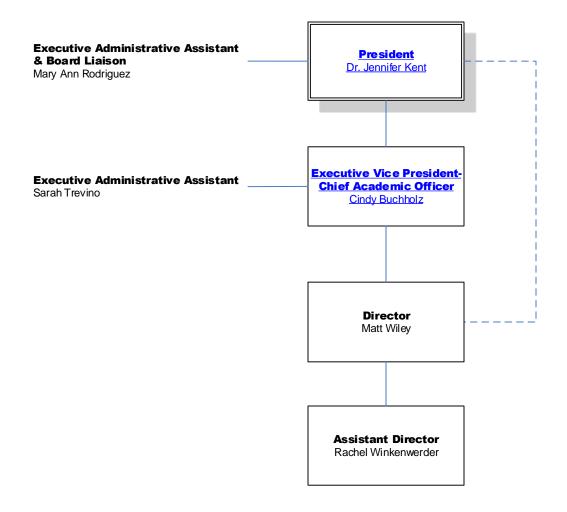


& INSTRUCTIONAL TECHNOLOGY

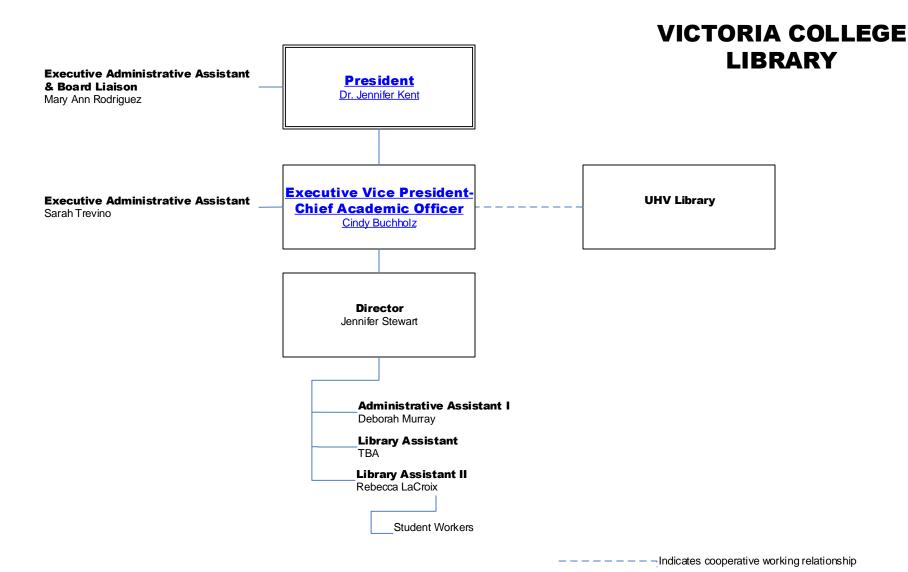




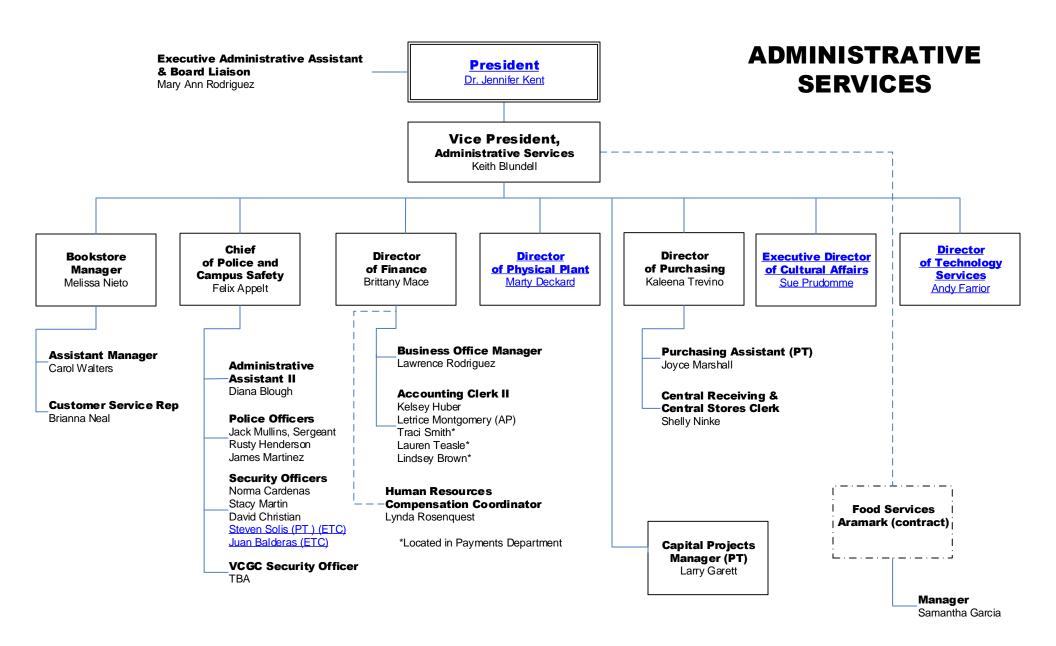
INSTITUTIONAL EFFECTIVENESS, RESEARCH, & ASSESSMENT

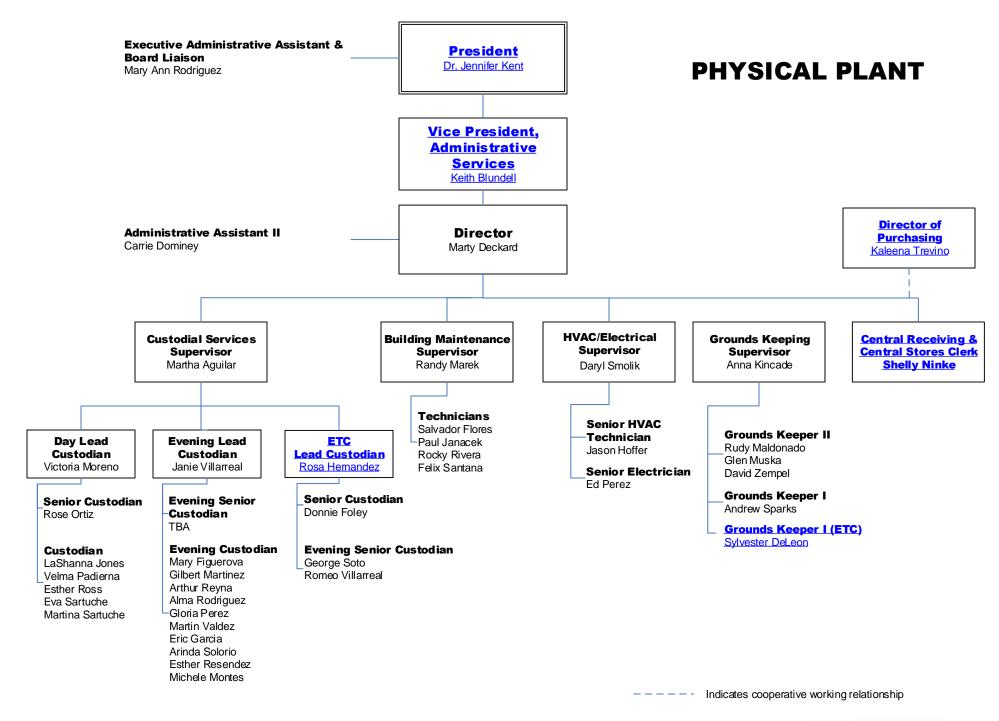




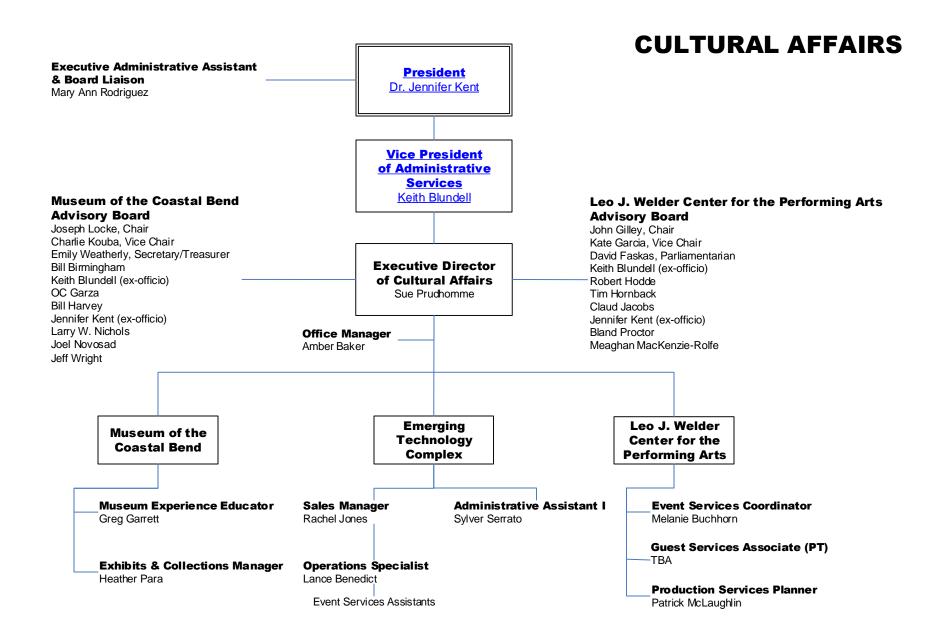


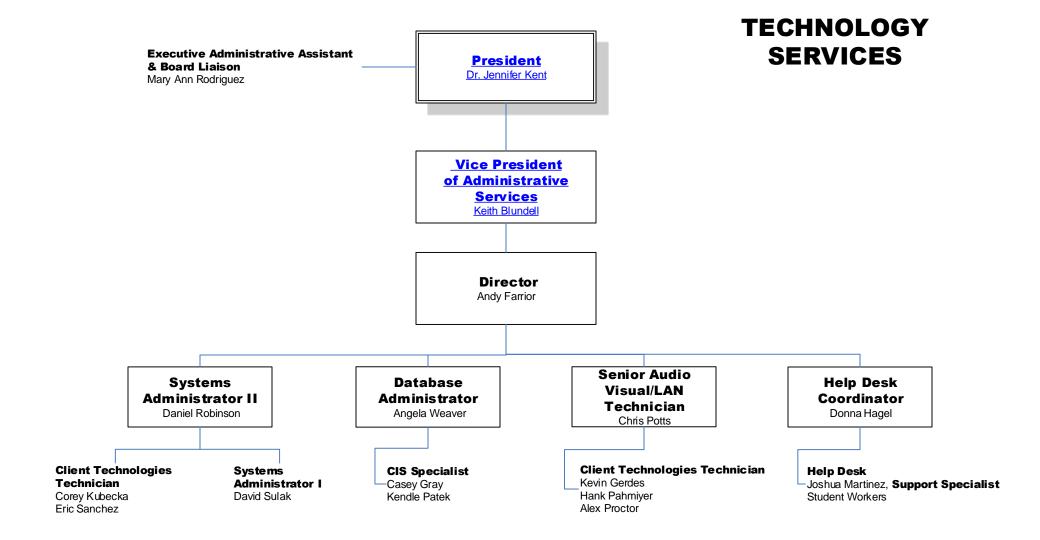


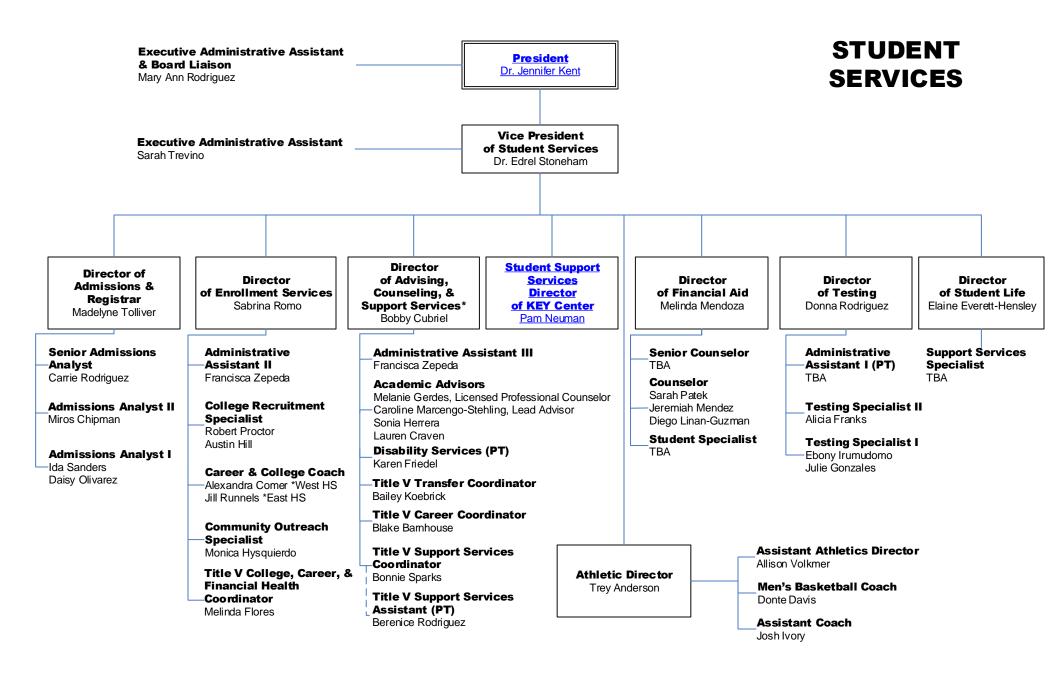










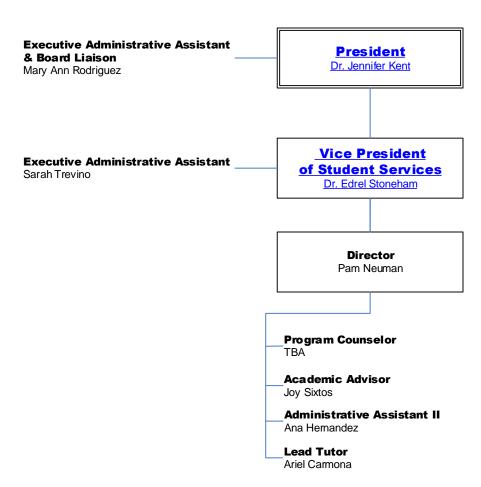


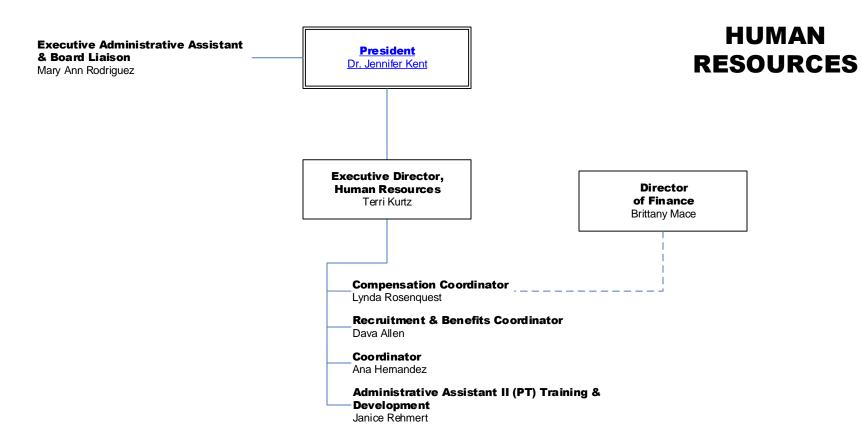


^{*} Disability Support Services

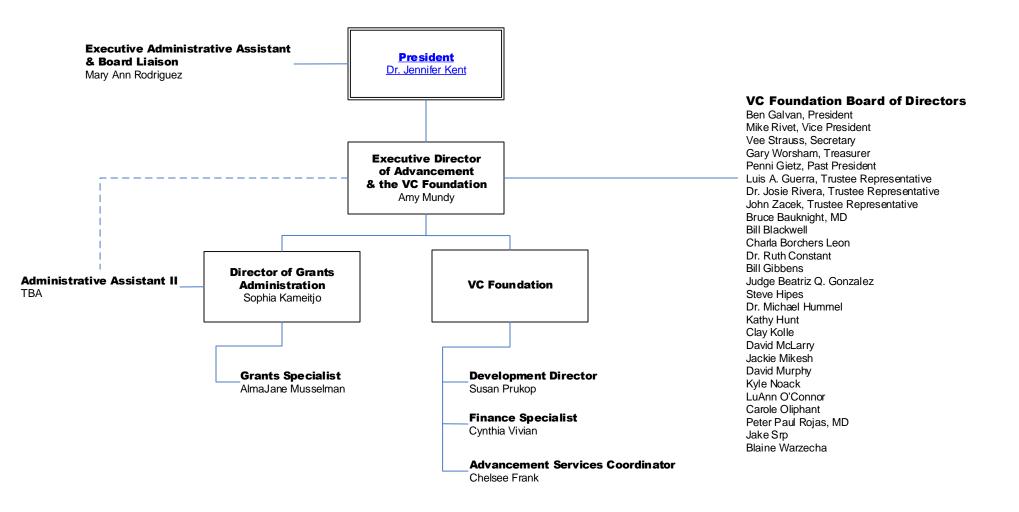
KEY Center

(Funded through the Department of Education)
(Sponsored by Victoria College)





ADVANCEMENT

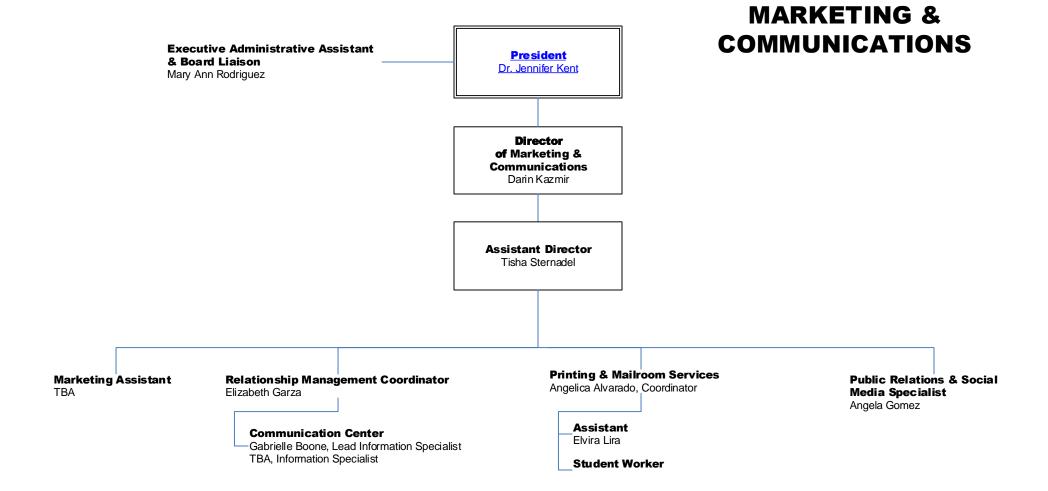


TITLE V Executive Administrative Assistant President & Board Liaison Dr. Jennifer Kent Mary Ann Rodriguez **Vice President Executive Vice President-Title V Project Director Chief Academic Officer** of Student Services Babette Lowe Cindy Buchholz Dr. Edrel Stoneham Dean of Arts, Humanities, **Title V Activity III Director Title V Activity II Director Title V Evaluator Title V Activity I Director** & Social Sciences Babette Lowe Sabrina Romo Bobby Cubriel Matt Wiley Jacob Flores **Title V Activity IV Director Title V Grant Funded Title V Grant Funded Title V Grant Funded** College, Career, & Financial Health Coordinator Lisa Elsik Tutors **CCC Transfer Services Coordinator** Bailey Koebrick Melinda Flores Title V Grant Funded **Success Coaches Title V Grant Funded CCC Career Services Coordinator** Blake Bamhouse **Title V Grant Funded** Support Services Coordinator Bonnie Sparks **Title V Support Services** Assistant (PT)



Berenice Rodriguez

^{*} Disability Support Services





CERTIFICATE

Agency Name Victoria College This is to certify that the information contained in the agency Legislative Appropriations Request filled with the Legislative Budget Board (LBB) and the Governor's Office Budget Division (Governor's Office) is accurate to the best of my knowledge and that the electronic submission to the LBB via the Automated Budget and Evaluation System of Texas (ABEST) and the PDF file submitted via the LBB Document
Submission application are identical.

Additionally, should it become likely at any time that unexpended balances will accrue for any account, the LBB and the Governor's Office will be notified in writing in accordance with Article IX, Section 7.01 (2022-23 GAA).

Chief Executive Officer or Presiding Judge	Board or Commission Chair
Signature fort	Signature
Dr. Jennifer Kent Printed Name	V. Bland Proctor Printed Name
President Title	Board of Trustee Chair Title
August 5, 2022 Date	August 5, 2022 Datc
Chief Financial Officer Auth Blundul Signature	
Keith Blundell Printed Name	
Vice President of Administrative Services Title	
August 5, 2022 Date	

2.A. Summary of Base Request by Strategy

88th Regular Session, Agency Submission, Version 1

Automated Budget and Evaluation System of Texas (ABEST)

986 Victoria College

Goal / Objective / STRATEGY	Exp 2021	Est 2022	Bud 2023	Req 2024	Req 2025
1 Provide Instruction					
1 Provide Administration and Instructional Services					
1 CORE OPERATIONS (1)	680,406	680,406	680,406	0	0
2 SUCCESS POINTS (1)	649,675	836,486	836,486	0	0
3 CONTACT HOUR FUNDING (1)	4,206,429	3,585,196	3,585,196	0	0
TOTAL, GOAL 1	\$5,536,510	\$5,102,088	\$5,102,088	\$0	\$0
TOTAL, AGENCY STRATEGY REQUEST	\$5,536,510	\$5,102,088	\$5,102,088	\$0	\$0
TOTAL, AGENCY RIDER APPROPRIATIONS REQUEST*				\$0	\$0
GRAND TOTAL, AGENCY REQUEST	\$5,536,510	\$5,102,088	\$5,102,088	\$0	\$0
METHOD OF FINANCING:					
General Revenue Funds:					
1 General Revenue Fund	5,536,510	5,102,088	5,102,088	0	0
SUBTOTAL	\$5,536,510	\$5,102,088	\$5,102,088	\$0	\$0
TOTAL, METHOD OF FINANCING	\$5,536,510	\$5,102,088	\$5,102,088	\$0	\$0

^{(1) -} Formula funded strategies are not requested in 2024-25 because amounts are not determined by institutions.

2.A. Page 1 of 2

88th Regular Session, Agency Submission, Version 1

Automated Budget and Evaluation System of Texas (ABEST)

986 Victoria College

Goal / Objective / STRATEGY Exp 2021 Est 2022 Bud 2023 Req 2024 Req 2025

^{*}Rider appropriations for the historical years are included in the strategy amounts.

2.B. Summary of Base Request by Method of Finance

88th Regular Session, Agency Submission, Version 1 $\,$

Automated Budget and Evaluation System of Texas (ABEST)

GENERAL REVENUE 1 General Revenue Fund REGULAR APPROPRIATIONS Regular Appropriations from MOF Table (2020-21 GAA) Comments: n/a Regular Appropriations from MOF Table (2022-23 GAA)	Exp 2021	Est 2022	Bud 2023	Req 2024	Req 2025
General Revenue Fund REGULAR APPROPRIATIONS Regular Appropriations from MOF Table (2020-21 GAA) Comments: n/a					
REGULAR APPROPRIATIONS Regular Appropriations from MOF Table (2020-21 GAA) Comments: n/a					
Regular Appropriations from MOF Table (2020-21 GAACCOMMENTS: n/a					
Comments: n/a					
	\$5,536,510	\$0	\$0	\$0	\$0
Regular Appropriations from MOF Table (2022-23 GAz					
	A) \$0	\$5,102,088	\$5,102,088	\$0	\$0
Comments: n/a		ψ3,102,000	ψ3,102,000	30	Ģ o
TOTAL, General Revenue Fund					
	\$5,536,510	\$5,102,088	\$5,102,088	\$0	\$0
TOTAL, ALL GENERAL REVENUE	\$5,536,510	\$5,102,088	\$5,102,088	\$0	\$0
GRAND TOTAL	\$5,536,510	\$5,102,088	\$5,102,088	\$0	\$0
FULL-TIME-EQUIVALENT POSITIONS					
TOTAL, ADJUSTED FTES					

2.B. Summary of Base Request by Method of Finance

88th Regular Session, Agency Submission, Version 1
Automated Budget and Evaluation System of Texas (ABEST)

Agency code: 986 Agency name: Victoria College

METHOD OF FINANCING Exp 2021 Est 2022 Bud 2023 Req 2024 Req 2025

NUMBER OF 100% FEDERALLY FUNDED FTEs

2.B. Page 2 of 2

7/28/2022 9:29:50AM

2.C. Summary of Base Request by Object of Expense

88th Regular Session, Agency Submission, Version 1 Automated Budget and Evaluation System of Texas (ABEST)

OBJECT OF EXPENSE	Exp 2021	Est 2022	Bud 2023	BL 2024	BL 2025
1001 SALARIES AND WAGES	\$5,536,510	\$5,102,088	\$5,102,088	\$0	\$0
OOE Total (Excluding Riders)	\$5,536,510	\$5,102,088	\$5,102,088	\$0	\$0
OOE Total (Riders) Grand Total	\$5,536,510	\$5,102,088	\$5,102,088	\$0	\$0

2.F. Summary of Total Request by Strategy

88th Regular Session, Agency Submission, Version 1 Automated Budget and Evaluation System of Texas (ABEST) DATE: TIME:

\$0

7/28/2022 9:29:50AM

Agency code: Victoria College 986 Agency name: **Total Request** Base **Exceptional Total Request** Base **Exceptional** 2024 Goal/Objective/STRATEGY 2025 2024 2025 2024 2025 1 Provide Instruction 1 Provide Administration and Instructional Services 1 CORE OPERATIONS \$0 \$0 \$0 \$0 \$0 \$0 2 SUCCESS POINTS 0 0 0 0 0 0 3 CONTACT HOUR FUNDING 0 0 0 0 0 0 TOTAL, GOAL 1 **\$0 \$0 \$0 \$0 \$0 \$0** TOTAL, AGENCY **\$0** STRATEGY REQUEST **\$0 \$0 \$0 \$0 \$0** TOTAL, AGENCY RIDER APPROPRIATIONS REQUEST

\$0

GRAND TOTAL, AGENCY REQUEST

\$0

\$0

\$0

\$0

2.F. Summary of Total Request by Strategy

88th Regular Session, Agency Submission, Version 1 Automated Budget and Evaluation System of Texas (ABEST)

DATE: 7/28/2022 TIME:

9:29:50AM

Agency code: 986	Agency name:	Victoria College					
Goal/Objective/STRATEGY		Base 2024	Base 2025	Exceptional 2024	Exceptional 2025	Total Request 2024	Total Request 2025
General Revenue Funds:							
1 General Revenue Fund		\$0	\$0	\$0	\$0	\$0	\$0
		\$0	\$0	\$0	\$0	\$0	\$0
TOTAL, METHOD OF FINANCI	ING	\$0	\$0	\$0	\$0	\$0	\$0

FULL TIME EQUIVALENT POSITIONS

88th Regular Session, Agency Submission, Version 1 Automated Budget and Evaluation System of Texas (ABEST)

			986 Victoria Coll	lege			
GOAL:	1	Provide Instruction					
OBJECTIVE:	1	Provide Administration and Instructional Services			Service Categori	ies:	
STRATEGY:	1	Core Operations			Service: 19	Income: A.2	Age: B.3
CODE	DESC	ERIPTION	Exp 2021	Est 2022	Bud 2023	(1) BL 2024	(1) BL 2025
Objects of Exp	ense:						
-		AND WAGES	\$680,406	\$680,406	\$680,406	\$0	\$0
TOTAL, OBJI	ECT OF	EXPENSE	\$680,406	\$680,406	\$680,406	\$0	\$0
Method of Fina	incing:						
1 Gen	eral Rev	enue Fund	\$680,406	\$680,406	\$680,406	\$0	\$0
SUBTOTAL,	MOF (G	ENERAL REVENUE FUNDS)	\$680,406	\$680,406	\$680,406	\$0	\$0
TOTAL, MET	HOD OF	FINANCE (INCLUDING RIDERS)				\$0	\$0
TOTAL, MET	нор он	F FINANCE (EXCLUDING RIDERS)	\$680,406	\$680,406	\$680,406	\$0	\$0
FULL TIME E	QUIVAI	LENT POSITIONS:					
STRATEGY D	ESCRIP	TION AND JUSTIFICATION:					

EXTERNAL/INTERNAL FACTORS IMPACTING STRATEGY:

3.A. Page 1 of 7

^{(1) -} Formula funded strategies are not requested in 2024-25 because amounts are not determined by institutions.

88th Regular Session, Agency Submission, Version 1 Automated Budget and Evaluation System of Texas (ABEST)

986 Victoria College

GOAL: 1 Provide Instruction

OBJECTIVE: 1 Provide Administration and Instructional Services

STRATEGY: 1 Core Operations

Service Categories:

Service: 19

Income: A.2

Age: B.3

(1)

CODE DESCRIPTION Exp 2021 Est 2022 **Bud 2023 BL 2024** BL 2025

EXPLANATION OF BIENNIAL CHANGE (includes Rider amounts):

STRATEGY BIENNIAL TOTAL - ALL FUNDS		BIENNIAL	EXPLAN	ATION OF BIENNIAL CHANGE
Base Spending (Est 2022 + Bud 2023)	Baseline Request (BL 2024 + BL 2025)	CHANGE	\$ Amount	Explanation(s) of Amount (must specify MOFs and FTEs)
\$1,360,812	\$0	\$(1,360,812)	\$(1,360,812)	N/A - Community colleges are not required to enter 2024-2025
		_	\$(1,360,812)	Total of Explanation of Biennial Change

^{(1) -} Formula funded strategies are not requested in 2024-25 because amounts are not determined by institutions.

88th Regular Session, Agency Submission, Version 1 Automated Budget and Evaluation System of Texas (ABEST)

			986 Victoria Coll	lege			
GOAL:	1	Provide Instruction					
OBJECTIVE:	1	Provide Administration and Instructional Services			Service Categor	ies:	
STRATEGY:	2	Success Points			Service: 19	Income: A.2	Age: B.3
CODE	DESC	CRIPTION	Exp 2021	Est 2022	Bud 2023	BL 2024	(1) BL 2025
Objects of Exp	ense:						
1001 SAI	LARIES	AND WAGES	\$649,675	\$836,486	\$836,486	\$0	\$0
TOTAL, OBJ	ECT OF	EXPENSE	\$649,675	\$836,486	\$836,486	\$0	\$0
Method of Fin	ancing:						
1 Ger	neral Rev	renue Fund	\$649,675	\$836,486	\$836,486	\$0	\$0
SUBTOTAL,	MOF (G	ENERAL REVENUE FUNDS)	\$649,675	\$836,486	\$836,486	\$0	\$0
TOTAL, MET	HOD OI	F FINANCE (INCLUDING RIDERS)				\$0	\$0
TOTAL, MET	HOD OI	F FINANCE (EXCLUDING RIDERS)	\$649,675	\$836,486	\$836,486	\$0	\$0
FULL TIME E	EQUIVA	LENT POSITIONS:					
CED ATECN D	FCCDI	DELON AND HIGHEIGATION					

STRATEGY DESCRIPTION AND JUSTIFICATION:

EXTERNAL/INTERNAL FACTORS IMPACTING STRATEGY:

3.A. Page 3 of 7

^{(1) -} Formula funded strategies are not requested in 2024-25 because amounts are not determined by institutions.

88th Regular Session, Agency Submission, Version 1 Automated Budget and Evaluation System of Texas (ABEST)

986 Victoria College

GOAL: 1 Provide Instruction

OBJECTIVE: 1 Provide Administration and Instructional Services

Service Categories:

Age: B.3

STRATEGY:

2 Success Points

Service: 19

Income: A.2

U

CODE DESCRIPTION

Exp 2021

Est 2022

Bud 2023

(1) BL 2024 (1) BL 2025

EXPLANATION OF BIENNIAL CHANGE (includes Rider amounts):

	STRATEGY BIENNIA	<u>L TOTAL - ALL FUNDS</u>	BIENNIAL	EXPLAN	ATION OF BIENNIAL CHANGE	
_	Base Spending (Est 2022 + Bud 2023)	Baseline Request (BL 2024 + BL 2025)	CHANGE	\$ Amount	Explanation(s) of Amount (must specify MOFs and FTEs)	_
	\$1,672,972	\$0	\$(1,672,972)	\$(1,672,972)	N/A - Community colleges are not required to enter 2024-2025 baseline requests.	
			_	\$(1,672,972)	Total of Explanation of Biennial Change	

^{(1) -} Formula funded strategies are not requested in 2024-25 because amounts are not determined by institutions.

88th Regular Session, Agency Submission, Version 1 Automated Budget and Evaluation System of Texas (ABEST)

	986 Victoria Col	llege			
GOAL: 1 Provide Instruction					
OBJECTIVE: 1 Provide Administration and Instructional Services			Service Categori	ies:	
STRATEGY: 3 Contact Hour Funding			Service: 19	Income: A.2	Age: B.3
CODE DESCRIPTION	Exp 2021	Est 2022	Bud 2023	(1) BL 2024	(1) BL 2025
Objects of Expense: 1001 SALARIES AND WAGES	\$4,206,429	\$3,585,196	\$3,585,196	\$0	\$0
TOTAL, OBJECT OF EXPENSE	\$4,206,429	\$3,585,196	\$3,585,196	\$0	\$0
Method of Financing:					
1 General Revenue Fund	\$4,206,429	\$3,585,196	\$3,585,196	\$0	\$0
SUBTOTAL, MOF (GENERAL REVENUE FUNDS)	\$4,206,429	\$3,585,196	\$3,585,196	\$0	\$0
TOTAL, METHOD OF FINANCE (INCLUDING RIDERS)				\$0	\$0
TOTAL, METHOD OF FINANCE (EXCLUDING RIDERS)	\$4,206,429	\$3,585,196	\$3,585,196	\$0	\$0
FULL TIME EQUIVALENT POSITIONS:					

STRATEGY DESCRIPTION AND JUSTIFICATION:

EXTERNAL/INTERNAL FACTORS IMPACTING STRATEGY:

3.A. Page 5 of 7

^{(1) -} Formula funded strategies are not requested in 2024-25 because amounts are not determined by institutions.

88th Regular Session, Agency Submission, Version 1 Automated Budget and Evaluation System of Texas (ABEST)

986 Victoria College

GOAL: 1 Provide Instruction

OBJECTIVE: 1 Provide Administration and Instructional Services

Service Categories:

Income: A.2

Age: B.3

STRATEGY:

3 Contact Hour Funding

Service: 19

...

(1)

CODE DESCRIPTION

Exp 2021

Est 2022

Bud 2023

BL 2024

BL 2025

EXPLANATION OF BIENNIAL CHANGE (includes Rider amounts):

	STRATEGY BIENNIA	L TOTAL - ALL FUNDS	BIENNIAL	EXPLAN	IATION OF BIENNIAL CHANGE	
_	Base Spending (Est 2022 + Bud 2023)	Baseline Request (BL 2024 + BL 2025)	CHANGE	\$ Amount	Explanation(s) of Amount (must specify MOFs and FTEs)	
	\$7,170,392	\$0	\$(7,170,392)	\$(7,170,392)	N/A - Community colleges are not required to enter 2024-2025 baseline requests.	
			_	\$(7,170,392)	Total of Explanation of Biennial Change	

^{(1) -} Formula funded strategies are not requested in 2024-25 because amounts are not determined by institutions.

88th Regular Session, Agency Submission, Version 1 Automated Budget and Evaluation System of Texas (ABEST)

SUMMARY TOTALS:					
OBJECTS OF EXPENSE:	\$5,536,510	\$5,102,088	\$5,102,088	\$0	\$0
METHODS OF FINANCE (INCLUDING RIDERS):				\$0	\$0
METHODS OF FINANCE (EXCLUDING RIDERS):	\$5,536,510	\$5,102,088	\$5,102,088	\$0	\$0
FULL TIME EQUIVALENT POSITIONS:					

^{(1) -} Formula funded strategies are not requested in 2024-25 because amounts are not determined by institutions.

^{3.}A. Page 7 of 7

Schedule 3C: Group Insurance Data Elements (Community Colleges)

88th Regular Session, Agency Submission, Version 1 Automated Budget and Evaluation System of Texas (ABEST)

	Total I & A Enrollment	Local Non I & A	Total Enrollment
FULL TIME ACTIVES			
1a Employee Only	115	44	159
2a Employee and Children	38	3	41
3a Employee and Spouse	31	6	37
4a Employee and Family	26	3	29
5a Eligible, Opt Out	5	6	11
6a Eligible, Not Enrolled	0	0	0
Total for this Section	215	62	277
PART TIME ACTIVES			
1b Employee Only	0	0	0
2b Employee and Children	0	0	0
3b Employee and Spouse	0	0	0
4b Employee and Family	0	0	0
5b Eligble, Opt Out	1	0	1
6b Eligible, Not Enrolled	0	0	0
Total for this Section	1	0	1
Total Active Enrollment	216	62	278

Schedule 3C: Group Insurance Data Elements (Community Colleges)

88th Regular Session, Agency Submission, Version 1 Automated Budget and Evaluation System of Texas (ABEST)

	Total I & A	Local Non I & A	Total Enrollment
	Enrollment		
FULL TIME RETIREES by ERS			
1c Employee Only	0	0	0
2c Employee and Children	0	0	0
3c Employee and Spouse	0	0	0
4c Employee and Family	0	0	0
5c Eligble, Opt Out	0	0	0
6c Eligible, Not Enrolled	0	0	0
Total for this Section	0	0	0
PART TIME RETIREES by ERS			
1d Employee Only	0	0	0
2d Employee and Children	0	0	0
3d Employee and Spouse	0	0	0
4d Employee and Family	0	0	0
5d Eligble, Opt Out	0	0	0
6d Eligible, Not Enrolled	0	0	0
Total for this Section	0	0	0
Total Retirees Enrollment	0	0	0
TOTAL FULL TIME ENROLLMENT			
1e Employee Only	115	44	159
2e Employee and Children	38	3	41
3e Employee and Spouse	31	6	37
4e Employee and Family	26	3	29
5e Eligble, Opt Out	5	6	11
6e Eligible, Not Enrolled	0	0	0
Total for this Section	215	62	277

Page 2 of 3

Schedule 3C: Group Insurance Data Elements (Community Colleges)

88th Regular Session, Agency Submission, Version 1 Automated Budget and Evaluation System of Texas (ABEST)

	Total I & A Enrollment	Local Non I & A	Total Enrollment
TOTAL ENROLLMENT			
1f Employee Only	115	44	159
2f Employee and Children	38	3	41
3f Employee and Spouse	31	6	37
4f Employee and Family	26	3	29
5f Eligble, Opt Out	6	6	12
6f Eligible, Not Enrolled	0	0	0
Total for this Section	216	62	278